H1 | 2023

INVESTOR RELATIONS PRESENTATION

10 August 2023



DISCLAIMER

This presentation is for information purposes only and does not constitute a public offer or invitation to subscribe for or purchase any securities of PNE AG and neither this presentation nor anything contained herein shall form the basis of any contract or commitment whatsoever. This presentation is being furnished to you solely for your information and may not be reproduced or redistributed to any other person in whole or in part.

All information contained herein has been carefully prepared. Nevertheless, we do not guarantee its accuracy or completeness.

The information contained in this presentation is subject to amendment, revision and updating. Certain statements contained in this presentation may be statements of future expectations and other forward-looking statements that are based on the company's current views and assumptions and involve known and unknown risks and uncertainties. Actual results, performance or events may differ materially from those in such statements as a result of, among others, factors, changing business or other market conditions and the prospects for growth anticipated by the management of the Company. These and other factors could adversely affect the outcome and financial effects of the plans and events described herein. The Company does not undertake any obligation to update or revise any forward-looking statements, whether as a result of new information, future events or otherwise.

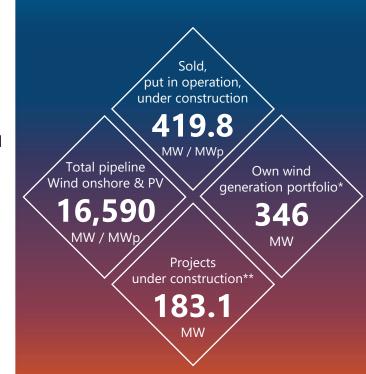
The distribution of this document in other jurisdictions may be restricted by law and persons into whose possession this document comes should inform themselves about, and observe, any such restrictions. Any failure to comply with these restrictions may constitute a violation of applicable Securities Laws.



DYNAMIC START INTO FIRST HALF OF THE YEAR

LAYING THE GROUND FOR FUTURE SUCCESS BY STRONG TENDER RESULTS AND PERMITS

- » Project pipeline on record high level; permits for six wind park received in Germany alone and all tender submitted turned out successfully
- » Total pipeline grew by 83% yoy to >16.6 GW/GWp
- » Role as Independent Power Producer strengthened by expansion of own wind generation portfolio to 346 MW (H1 22: 261 MW)
- » Ukraine war and post COVID19 effects continue to drive raw material prices, which resulted in higher cost for wind turbines & modules; tackled with new procurement strategy and only limited offset by higher power prices
- » 419.8 MW/MWp of renewable energy projects sold, put into operation or under construction as of June 30, 2023



^{*} in operation as of June 30, 2023; ** two projects sold (66.6 MW)

SATISFYING EBITDA PERFORMANCE IN H1 2023

ENLARGED INSTALLED BASE OUTWEIGHS LOWER POWER PRICES AND DAMPED WIND SUPPLY

- » Total output grew by almost 11% to € 116.7m (H1 22: € 105.2m)
- » EBITDA up by 3% yoy to € 18.1m, laying the ground for achieving full year guidance of € 30m to 40m
- » EBITDA adjusted for "hidden reserves" at € 40.6m (H1 22 : € 23.5m)
- » Power generation benefitted from enlarged installed base despite lower power prices and damped wind yields
- » Cash position down by c. € 17m compared to FY 22 end; however, liquidity position including credit lines almost stable at € 165.5m
- » Equity slightly down to € 209.6m (H1 22: € 232.2m)
- » PNE included in TecDAX in July; market cap at € 1.1bn as of June 30, 2023 (€ 1bn as of June 30, 2022)



PNE SHARES SLIGHTLY OUTPERFORMING RENEWABLES --- NORMALISATION FOLLOWING END OF M&A SPECULATION

MARKET CAP ABOVE EURO 1 BILLION

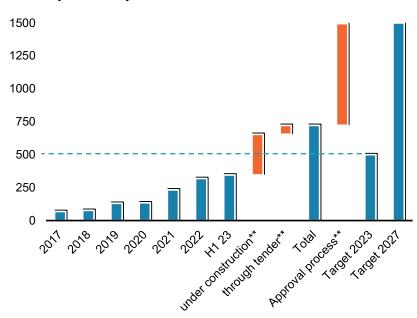




EXPANSION OF OWN GENERATION PORTFOLIO CONTINUES

- > 740 MW IN OPERATION, UNDER CONSTRUCTION OR THROUGH TENDER
- » Target to increase own generation to 1,500 MW by 2027
- » 346 MW of onshore wind projects in operation at the end of H1 23
- » Further approx. 123 MW in Germany and France intended for portfolio were under construction at the end of H1 23**
- » Approvals for approx. 151 MW received in Germany and France
- » Hidden reserves accumulated in portfolio of € 194.6m (H1 22: € 136.8m) in total
- » 325 GWh of green energy produced in H1 2023; increase of 21.3% compared to H1 2022 (268 GWh); 245 kt CO2 saved

Development of portfolio (in MW)*





^{*}as of June 30, 2023; except figures for tender and approval process (as of mid-March 2023)

^{**}The final allocation of the wind farms to our own operations or sale will be made after the wind farms are commissioned

PROJECT PIPELINE AT RECORD HIGH: 16.6 GW/GWP

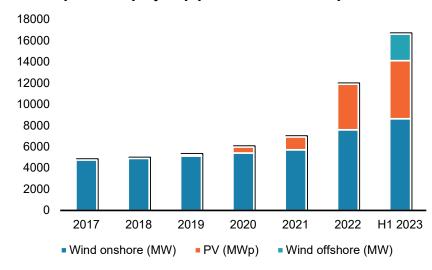
STRONG GROWTH OF DEVELOPMENT PIPELINE CONTINUES – FOR THE FIRST-TIME WIND OFFSHORE PROJECTS INCUI DED

Total pipeline grew to 16,590 MW/MWp (H1 2022: 9,055 MW/MWp), +7,535 MW/MWp yoy

Whereby:

- » Total wind onshore pipeline up to 8,622 MW (H1 2022: 6,647 MW), +1,975 MW yoy
- » For the first-time inclusion of wind offshore projects into the pipeline: 2,500 MW (whereas: 2,000 MW in Vietnam and 500 MW in Latvia via JV)
- » Total PV pipeline jumped to 5,468 MWp (H1 2022: 2,408 MWp), +3,060 MWp yoy

Development of project pipelines (in MW/MWp)*





PROJECT PIPELINE WIND ONSHORE INCREASED BY ALMOST 2 GW

AROUND 760 MW IN PERMITTING PHASE IN GERMANY AND FRANCE

Country	1 – 11	III	IV	Total MW	Sold/ Services
Germany	1,606	602	106	2,314	98
France	347	159	11	517	0
United Kingdom	0	43	0	43	0
Italy	0	0	0	0	0
Canada	505	0	0	505	0
Panama	224	68	0	292	0
Poland	1,168	0	0	1,168	0
Romania	0	0	0	0	78
Spain	184	0	0	184	0
South Africa	1,722	30	0	1,752	140
Sweden	400	0	0	400	60
Turkey	629	71	0	700	0
USA	577	169	0	746	0
Total	7,362	1,142	117	8,622	376

Phase I – II = Exploration & Development

as of June 30, 2023

Phase III = Planning

Phase IV = Implementation till handover

Sold/Services = sold, but construction management services by PNE

- » Total pipeline grew to 8,622 MW (H1 2022: 6,647 MW), +1,975 MW yoy
- » High level of projects in permitting phase in Germany and France with around 760 MW

Germany

- » Increase of German pipeline to 2,314 MW (H1 2022: 1,949 MW)
- » Six wind farms with 105.7 MW under construction, mainly for own generation portfolio (or for sale); one additional project (6.6 MW) for third party owner
- » Wind farm Mansbach (28.5 MW) completed in H1 23
- » Approvals for five wind parks received with up to 124.4 MW

France

- » Approvals for two wind parks received with up to 26.4 MW
- » One project under construction (11 MW)



STRONG GROWTH OF PV PIPELINE

PV PIPELINE MORE THAN DOUBLED

Country	I – II	III	IV	Total MWp	Sold/ Services
Germany	567	0	0	567	0
France	166	0	0	166	0
Italy	338	53	0	391	0
Canada	341	0	0	341	0
Poland	365	0	0	365	0
Romania	436	62	0	498	208
Spain	863	3	0	866	582
South Africa	1,288	0	0	1,288	0
USA	987	0	0	987	0
Total	5,351	118	0	5,468	790

Phase I – II = Exploration & Development

as of June 30, 2023

Phase III = Planning

Phase IV = Implementation till handover

Total PV pipeline grew to 5,468 MWp (H1 2022: 2,408 MWp) +3,060 MWp yoy

- » Additional markets and projects are being evaluated
- » Maintenance of 790 MWp as service provider

Romania

» Sale of five photovoltaic projects with combined 208 MWp to TotalEnergies concluded



ROBUST OPERATING PERFORMANCE REFLECTED IN P&L

POSITIVE DEVELOPMENT IN ALL BUSINESS AREAS

- » Total output grew by almost 11% to € 116.7m (H1 22: € 105.2m)
- » EBITDA up by 3% yoy to € 18.1m
- » All business areas contributed positively to robust operating performance; particularly Project Development showed strong profit contribution
- » Results from Power Generation marginally down due to lower power prices and damped wind supply
- » Services profit helped by growth in managed service volume of about 21%
- » Financial result comparison yoy hugely distorted by valuation of interest rate swaps (-€ 4.0m in H1 23 vs. +€ 17.7m in H1 22)
- » Consequently, net income turned into negative terrain with -€ 14.1m (H1 22: € 10.4m); EPS at -€ 0.18 (H1 22: 0.14)/share

In € m	H1 2023	H1 2022
Sales	57.1	52.1
Work in progress	54.0	50.5
Other income	5.6	2.6
Total output	116.7	105.2
Cost of materials	-61.2	-57.8
Personnel	-22.8	-19.0
Others	-14.6	-10.9
EBITDA	18.1	17.5
Depreciation	-16.2	-13.4
EBIT	2.0	4.1
Financial result	-13.3	15.7
EBT	-11.3	19.9
Taxes	-3.6	-9.7
Non-controlling interests	-0.9	-0.2
Net income	-14.1	10.4
EPS (in €)	-0.18	0.14
EPS (in €) Diluted	-0.18	0.14



GROWTH MAINLY IN PROJECT DEVELOPMENT AND SERVICES

PROJECT DEVELOPMENT BENEFITS FROM SUCCESSFUL HANDOVER AND SALE OF PROJECTS

Project development

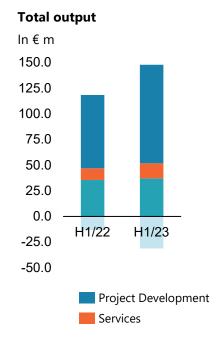
- » Project development output* increased to € 96.1 (+34.6%)
- » EBITDA* turned positive to € 9.6m (H1 22: € -8.0m)

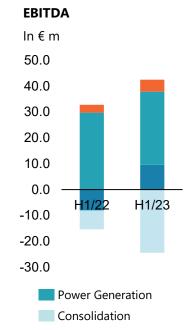
Services

- » Services output* grew to € 14.7m (+28.9%), driven by strong order entry
- » EBITDA* up to € 4.6m (+48.4%)

Power generation

- » Power generation output* broadly stable at € 37.0m (+4.2%), balanced by lower power prices, damped wind supply and larger installed base
- » EBITDA* at € 28.3 (-5.0%)







^{*} Before consolidation

STRONG BALANCE SHEET WITH EQUITY RATIO AT 22%

PORTFOLIO EXPANSION REFLECTED IN GROWING ASSET BASE AND PROJECT FINANCING

Property, Plant and Equipment

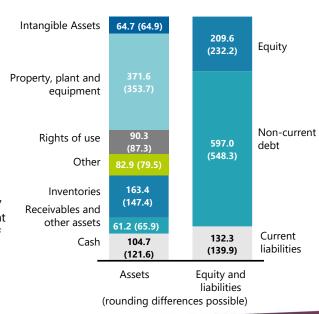
» Transformer stations € 20.7m
» Land and building € 13.0m
» Own wind farms € 330.1m

Inventories

» Onshore Germany € 93.9m
» Onshore International € 28.2m
» Advance payments € 41.0m

Liquidity

» Cash position decreased to € 104.7m mainly due to expenses for the further development of the project pipeline and the realization of wind farm projects in € m as of June 30, 2023 (as of December 31, 2022)



Equity

- » Equity ratio at 22.0%
- » Equity ratio "bond" at 35.7%

Non-current debt

- » Corporate bond 2022/27 (€ 55m, 5%)
- » Liabilities to banks € 411.3m, mainly project financing (non-recourse)
- » Liabilities from leasing contracts (rights of use) € 112.0m

Current liabilities

- » Liabilities to banks € 40.0m, mainly project financing (non-recourse)
- » Liabilities from leasing contracts (rights of use) € 6.2m



POSITIVE OUTLOOK IN CHALLENGING MARKET ENVIRONMENT

- » Guidance for FY 2023 EBITDA of € 30m-40m confirmed
- » Challenging market environment provides opportunities, e.g., power prices, hydrogen, but also risks related to still unstable supply chains and rising material and equipment costs
- » Build-up of own power generation portfolio continues: 308 MW under construction or in construction preparation; thereof 112 MW in Germany and 11 MW in France, all under construction
- » More than 600 MW expected in own portfolio or under construction by year end, well above the 500 MW target; hence, some projects could be sold in 2023 or 2024
- » Acquisition of 51 percent of the British AI company Bitbloom Ltd.
- » Strategic review of US business is done; sales process has started

